University of the Virgin Islands

A Summary of Student Engagement Results

Student engagement represents two critical features of collegiate quality. The first is the amount of time and effort students put into their studies and other educationally purposeful activities. The second is how institutional resources, courses, and other learning opportunities facilitate student participation in activities that matter to student learning. NSSE surveys undergraduate students in their first and final years to assess their levels of engagement and related information about their experience at your institution.

Comparison Group

The comparison group featured in this report is

Peers Institutions

See your *Selected Comparison Groups* report for details.

This *Snapshot* is a concise collection of key findings from your institution's NSSE 2018 administration. We hope this information stimulates discussions about the undergraduate experience. Additional details about these and other results appear in the reports referenced throughout.

Engagement Indicators Sets of items are grouped into ten Engagement Indicators, organized under four broad themes. At right are summary results for your institution. For details, see your Engagement Indicators report. Key:				Your students compared with Peers Institutions	
		Theme	Engagement Indicator	First-year	Senior
		Academic Challenge	Higher-Order Learning		
			Reflective & Integrative Learning		•
			Learning Strategies		
			Quantitative Reasoning		
Your students' average higher $(p < .05)$ with an \cdot .3 in magnitude.		Learning	Collaborative Learning		
Your students' average \triangle higher $(p < .05)$ with an (0.05) and (0.05) in magnitude.		with Peers	Discussions with Diverse Others		∇
No significant difference.		Experiences	Student-Faculty Interaction		∇
Your students' average ∇ lower $(p < .05)$ with an e .3 in magnitude.		with Faculty	Effective Teaching Practices		
	r students' average was significantly $(p < .05)$ with an effect size at least magnitude.	Campus Environment	Quality of Interactions	Δ	
Nower $(p < .05)$ with an example .3 in magnitude.			Supportive Environment		

High-Impact Practices

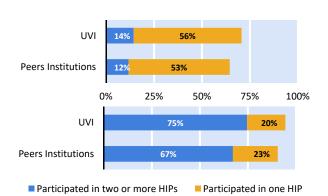
Due to their positive associations with student learning and retention, special undergraduate opportunities are designated "high-impact." For more details and statistical comparisons, see your *High-Impact Practices* report.

First-year

Service-Learning, Learning Community, and Research w/Faculty

Senior

Service-Learning, Learning Community, Research w/Faculty, Internship, Study Abroad, and Culminating Senior Experience



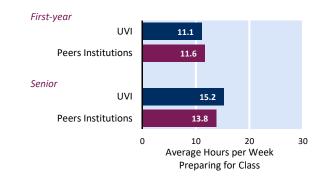
University of the Virgin Islands

Academic Challenge: Additional Results

The Academic Challenge theme contains four Engagement Indicators as well as several important individual items. The results presented here provide an overview of these individual items. For more information about the Academic Challenge theme, see your *Engagement Indicators* report. To further explore individual item results, see your *Frequencies and Statistical Comparisons*, the *Major Field Report*, the *Online Institutional Report*, or the Report Builder.

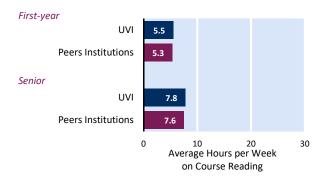
Time Spent Preparing for Class

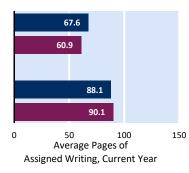
This figure reports the average weekly class preparation time for your students compared to students in your comparison group.



Reading and Writing

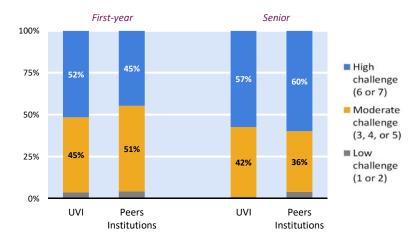
These figures summarize the number of hours your students spent reading for their courses and the average number of pages of assigned writing compared to students in your comparison group. Each is an estimate calculated from two or more separate survey questions.





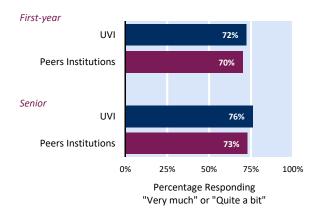
Challenging Students to Do Their Best Work

To what extent did students' courses challenge them to do their best work? Response options ranged from 1 = "Not at all" to 7 = "Very much."



Academic Emphasis

How much did students say their institution emphasizes spending significant time studying and on academic work? Response options included "Very much," "Quite a bit," "Some," and "Very little."





University of the Virgin Islands

Item Comparisons

By examining individual NSSE questions, you can better understand what contributes to your institution's performance on the Engagement Indicators. This section displays the five questions^a on which your students scored the highest and the five questions on which they scored the lowest, relative to students in your comparison group. Parenthetical notes indicate whether an item belongs to a specific Engagement Indicator or is a High-Impact Practice. While these questions represent the largest differences (in percentage points), they may not be the most important to your institutional mission or current program or policy goals. For additional results, see your *Frequencies and Statistical Comparisons* report.

First-year

Highest Performing Relative to Peers Institutions

Quality of interactions with student services staff (...)d (QI)

Quality of interactions with academic advisors^d (QI)

Discussions with... People with religious beliefs other than your own (DD)

Extent to which courses challenged you to do your best work

Discussions with... People of a race or ethnicity other than your own (DD)

Lowest Performing Relative to Peers Institutions

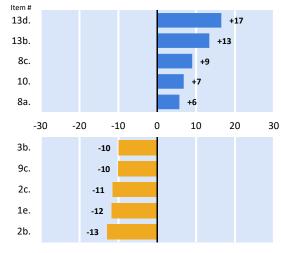
Worked with a faculty member on activities other than coursework $(...)^b$ (SF)

Summarized what you learned in class or from course materials^b (LS)

Included diverse perspectives (...) in course discussions or assignments (RI)

Asked another student to help you understand course material (CL)

Connected your learning to societal problems or issues^b (RI)



Percentage Point Difference with Peers Institutions

Senior

Highest Performing Relative to Peers Institutions

Completed a culminating senior experience (...) (HIP)

Participated in an internship, co-op, field exp., student teach., clinical placemt. (HIP)

Institution emphasis on using learning support services (... (SE)

Quality of interactions with academic advisors^d (QI)

Institution emphasis on providing support to help students succeed academically (SE)

Lowest Performing Relative to Peers Institutions

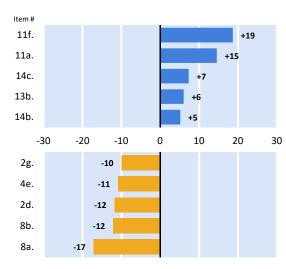
Connected ideas from your courses to your prior experiences and knowledge (RI)

Forming a new idea or understanding from various pieces of information^c (HO)

Examined the strengths and weaknesses of your own views on a topic or issue (RI)

Discussions with... People from an economic background other than your own (DD)

Discussions with... People of a race or ethnicity other than your own (DD)



Percentage Point Difference with Peers Institutions

a. The displays on this page draw from the items that make up the ten Engagement Indicators (EIs), six High-Impact Practices (HIPs), and the additional academic challenge items reported on page 2. Key to abbreviations for EI items: HO = Higher-Order Learning, RI = Reflective & Integrative Learning, LS = Learning Strategies, QR = Quantitative Reasoning, CL = Collaborative Learning, DD = Discussions with Diverse Others, SF = Student-Faculty Interaction, ET = Effective Teaching Practices, QI = Quality of Interactions, SE = Supportive Environment. HIP items are also indicated. Item numbering corresponds to the survey facsimile included in you*Institutional Report and available on the NSSE website.

b. Combination of students responding "Very often" or "Often."

c. Combination of students responding "Very much" or "Quite a bit."

d. Rated at least 6 on a 7-point scale.

e. Percentage reporting at least "Some."

f. Estimate based on the reported amount of course preparation time spent on assigned reading.

g. Estimate based on number of assigned writing tasks of various lengths.

University of the Virgin Islands

How Students Assess Their Experience

Students' perceptions of their cognitive and affective development, as well as their overall satisfaction with the institution, provide useful evidence of their educational experiences. For more details, see your *Frequencies and Statistical Comparisons* report.

Perceived Gains Among Seniors

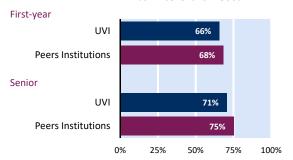
Students reported how much their experience at your institution contributed to their knowledge, skills, and personal development in ten areas.

Percentage of Seniors Responding **Perceived Gains** (Sorted highest to lowest) "Very much" or "Quite a bit" Thinking critically and analytically Working effectively with others Writing clearly and effectively Acquiring job- or work-related knowledge Analyzing numerical and statistical information Speaking clearly and effectively Developing or clarifying a personal code of values and ethics Solving complex real-world problems Understanding people of other backgrounds (econ., racial/ethnic, polit., relig., nation., etc.) Being an informed and active citizen

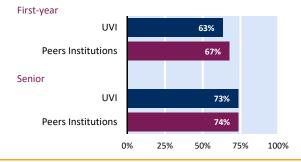
Satisfaction with UVI

Students rated their overall experience at the institution, and whether or not they would choose it again.

Percentage Rating Their Overall Experience as "Excellent" or "Good"



Percentage Who Would "Definitely" or "Probably" Attend This Institution Again



Administration Details

Response Summary

	Count	Resp. rate	Female	Full-time
First-year	111	28%	73%	88%
Senior	118	42%	75%	68%

See your Administration Summary and Respondent Profile reports for more information

Additional Questions

Your institution administered the following additional question set(s):

Academic Advising

See your Topical Module report(s) for results.

What is NSSE?

NSSE annually collects information at hundreds of four-year colleges and universities about student participation in activities and programs that promote their learning and personal development. The results provide an estimate of how undergraduates spend their time and what they gain from attending their college or university. Institutions use their data to identify aspects of the undergraduate experience that can be improved through changes in policy and practice.

NSSE has been in operation since 2000 and has been used at more than 1,600 colleges and universities in the US and Canada. More than 90% of participating institutions administer the survey on a periodic basis.

Visit our website: nsse.indiana.edu